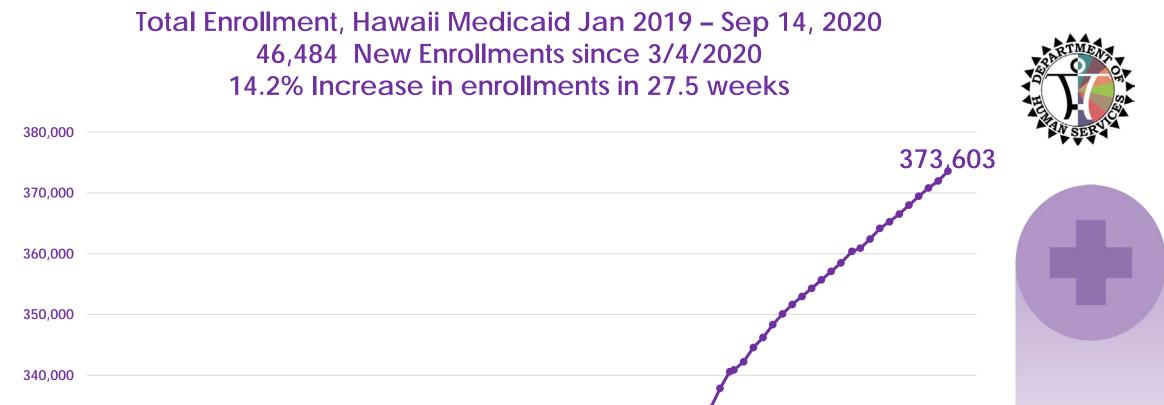
State of Hawai'i Department of Human Services




Weekly Application and Enrollment Data Update 09/14/2020


Increase in applications by County for the twenty-six week period from the first week in March through Saturday, Sept 12, 2020 (2019 vs 2020)

Count	2019	2020	Percentage Increase in Applications
Honolulu	23,523	30,272	29%
Maui	5,244	8,306	58%
Hawai'i	6,841	7,959	16%
Kaua'i	2,312	3,733	61%
Statewide	37,920	50,270	33%









Increase In Enrollment By County (9/13/2019 vs. 9/14/2020)

County	2019	2020	% Change
Honolulu	199,870	225,341	12.74%
Maui	40,523	47,233	16.56%
Hawai'i	70,643	78,342	10.90%
Kaua'i	19,446	22,687	16.67%
Statewide	330,482	373,603	13.05%