State of Hawai'i Department of Human Services

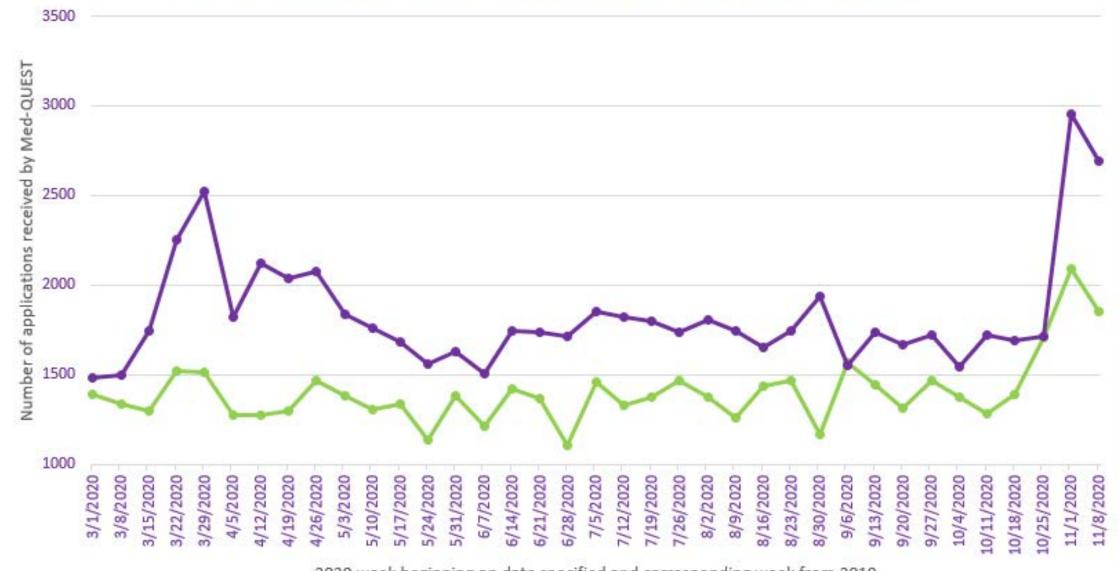


Weekly Application and Enrollment Data Update 11/16/2020

Increase in applications by County for the thirty-seven week period from the first week in March through Saturday, November 14, 2020 (2019 vs 2020)

Count	2019	2020	Percentage Increase in Applications
Honolulu	32,000	41,405	29%
Maui	7,148	10,987	54%
Hawaiʻi	9,508	10,584	11%
Kauaʻi	3,200	4,724	48%
Statewide	51,856	67,700	31%

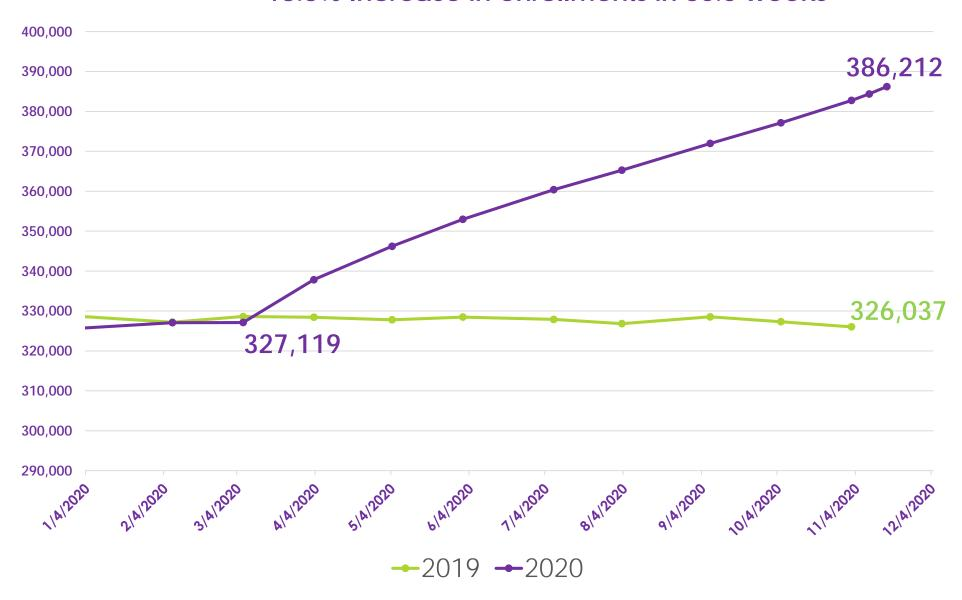
Hawai'i Medicaid Applications per week: 2019 vs 2020




2020 week beginning on date specified and corresponding week from 2019

Application increase in most recent weeks reflects the Marketplace Open Enrollment activity that begins 11/1 and will go through 12/15

Hawai'i Medicaid Monthly Enrollment: 2019 vs 2020 60,175 New Enrollments since 3/4/2020 18.3% Increase in enrollments in 36.5 weeks







Increase In Enrollment By County (11/15/2019 vs. 11/16/2020)

County	2019	2020	% Change
Honolulu	199,442	233,404	17.03%
Maui	40,538	49,104	21.13%
Hawai'i	70,777	80,354	13.53%
Kauaʻi	19,493	23,350	19.79%
Statewide	330,250	386,212	16.95%